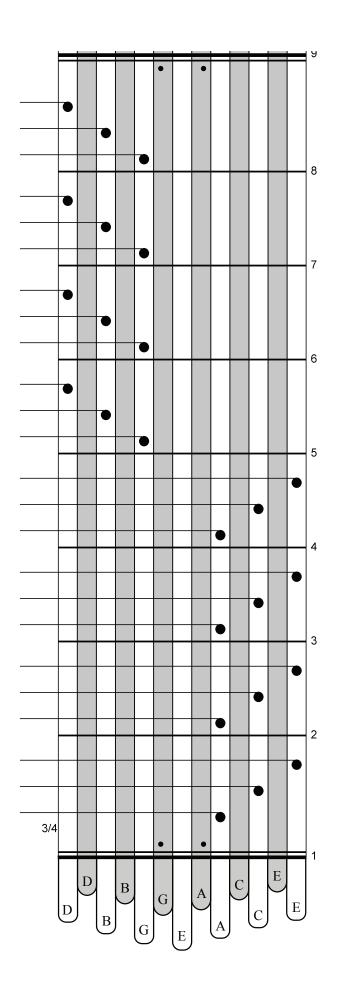
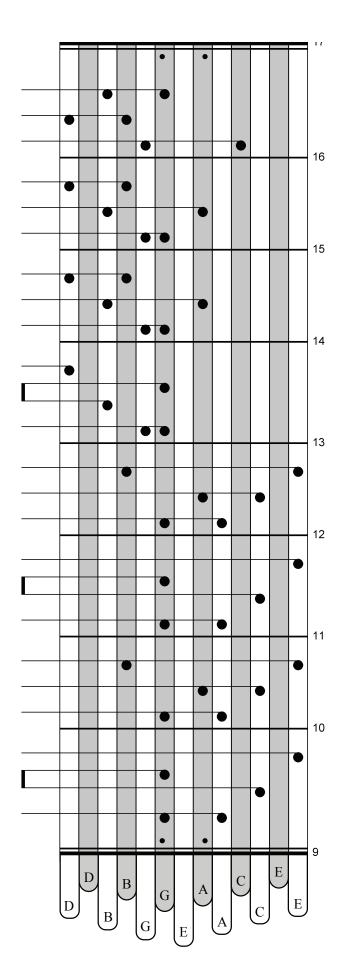
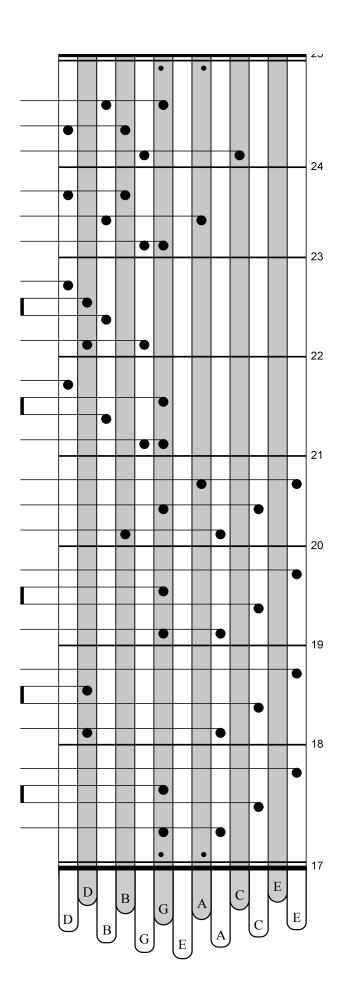
MP3 27: Two Parts Simultaneously







The first eight measures show a simple part that defines the chord progression and persists through the next two sections. In measures 9-16, we add high notes with the opposite thumb. In measures 13-16, the extra high notes are played with the right thumbs, which means you need to cross over.

Playing two parts at once is one of the pinnacles of kalimba music.

Both of the low and high musical parts use both left and right thumbs. While one part is using the right thumb, the other part uses the left thumb. This is convenient, but is not a rule.

In this example, the first part is played entirely on the lower tines and the second part is played on the upper tines.

In this example, the first part has a steady rhythm, always on the beat, while the second part changes between being on the beat and being off the beat - that is, it adds syncopation.

